

WEL-HANDY MULTI NEXT

Heavy-Duty Multi Purpose Mechanized Welding Carriage

Features and Benefits

One model with weaving option: Wel-Handy Multi NEXT: Straight/ Tack welding (default).

Wel-Handy Multi NEXT: Straight/ Tack + Weaving welding (option).

Crater fill function

Automatically switches to crater amperage and travel backwards to process high quality crater filling.

Limit switch function

Limit switch has dry-run function, which makes positioning of the carriage possible without lifting. (Patent pending)

- Encoder drive motor and control
 Ensures precise speed control during welding.
- Weaving control only available in combination with weaving set Weaving parameter is adjustable during welding.
 Easy operation with dial control.
- Straight, tack welding and weaving with the same carriage
- Reliability, robustness and durability

The Wel-Handy Multi NEXT welding carriage is a robust machine designed for heavy duty working environments. The 8.8 kg lightweight aluminium die cast body is easy to handle. The strong traction power from the 50 kg magnet provides stable movement to achieve high quality vertical welds.





All-in-one tack and weaving controller



Durable design, reliable performance

Straight and tack welding is standard

The advanced controller is easy to use and provides flexible welding experience with high quality results.

Compact and lightweight

L280 x W280 x H250 mm, at weight only 8.8kg.

Excellent durability

Maintenance free, single piece aluminium die cast body provides excellent protection against spatter, fume and dust.

50kg Permanent magnet

Ensures strong pulling power during horizontal and vertical welding. The magnet can easily be manually disengaged from the plate by a lever.

Low center of gravity

Provides stable performance even when climbing vertically.

Durable roller and arm

The guide rollers are made of a single-piece cast aluminium for higher durability. The rollers are protected against spatters.

- Heat resistant rubber 4-Wheel drive system Provides strong traction, ensuring high quality welds.
- Maintenance-friendly by dustproof structure Mono-design die-cast body casing with stainless steel bottom plate provides complete dustproof structure.

4-Wheel drive system

Provides stable traction and transmits the power to the plate efficiently.

High stand off

6 mm Stand off enables crossing over any possible welding beads.

Easy setup

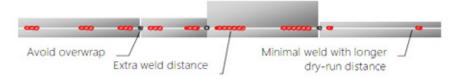
No guide rails required, the Wel-Handy Multi NEXT guides itself along the fillet plate.

Limit switches

Automatic Shutdown at the end of the weld. Limit switches can be used to adjust machine starting position.

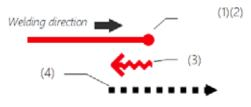
The advanced tack controller

WEL-HANDY MULTI NEXT TACK control - Controllable tack distance



Controllable tack welding distance

- Tack and dry-run distance can be controlled during welding just by simple click on a toggle switch.
- Equipped with an encoder motor, the Wel-Handy Multi NEXT calculates travel distance by counting motor rotations, ensuring accurate distance control.
- All parameter values are shown on the digital display for easier parameter management and repeatability.



Crater filling function (*)

(*) requires welding machine with crater function with matching control.

Automatically switches to crater amperage at the end of each weld for crater fill sequence.

- At the end of each weld, the carriage gives a signal to the welding power source to switch to a crater amperage.
- 2) The carriage stops for a set period of time.
- With crater amperage, carriage welds backwards at a set speed for a set distance.
- After a crater sequence, the carriage dry-runs to the starting point of the next tack weld (in tack welding mode).



WU-3R Weaving Unit and mounting kit (Option: weaving)

This is an option for the Wel-Handy Multi NEXT to perform weaving welding. The weaving function is possible after mounting the weaving unit (WU-3R) together with the mounting kit. Weaving is controlled by a motor with an encoder.

- Weaving speed (*): 400 1500 mm/min
- Weaving widths (*): 0 100.0 mm/min
- Stop timer (left/center/right): 0.0 10.0 seconds
 (*) at radius= 100 +mm from the center of rotation control.







Optional accessories

Flexible guide rail





Guide roller

For Wel-Handy Multi flexible guide rail.





Clamp lever

Faster torch angle and position adjustment.

Transformer

Primary AC 100 - 240V / Secondary DC24V.

Aluminum-made solid guide rail

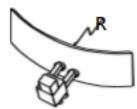


Accessories

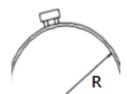
Accessory	Stock #
Flexible guide rail 1500 mm	T89002484
Aluminum-made solid guide rail 1500 mm	T89002479
Guide roller for flexible/solid guide rail	T30004039
Weaving unit WU-3R	20508486
WHM NEXT Weaving Mounting Kit	20505397
Clamp lever	T64000044
Transformer PR 100-240V - SEC 24V 65W	222.002.256

Application guide

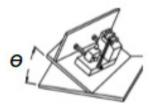
Model Stock #		STRAIGHT + TACK 90224	STRAIGHT + TACK + WEAVING 90224 + Weaving kit
Fillet weld	<u>A</u>	•	•
Butt weld		Guide rail option	Guide rail option
Tack / Stich weld	<u>K</u>	٠	•
Vertical weld		•	•
Horizontal weld		Guide rail option	Guide rail option
1 Run 2 pass	B	Tandem torch option	Tandem torch option
Contour weld		Tubular follower guide option	Tubular follower guide option
Pendulum oscillation	<u>k</u> a n	-	•
Dual pass	<u></u> <u> </u>	Twin torch option	Twin torch option
Overhanging weld		•	-
Sub-arc	[]]	Compact SAW option	Compact SAW option
			•: Possible



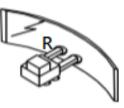
R > 3000 mm



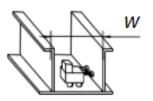
R > 1500 mm



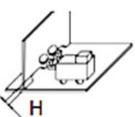
θ=0-20°



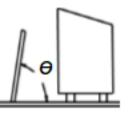
R > 3000 mm



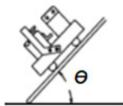
W > 300 mm



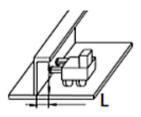
H < 37 mm



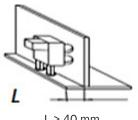
Θ = 85 - 110°



θ = 0 - 90°



L > 75 x 75 mm



L > 40 mm

Specifications

Model name		Wel-Handy Multi NEXT Tack	Wel-Handy Multi NEXT Weaving Welding	
Driving system	1	4 Wheel driving		
Gap (floor - bo	ttom)	5.5 mm		
Magnet up an	d down mechanism	Magnet release / light a	Magnet release / light action lever at body side	
Magnet type		Permanent magn	Permanent magnet (strong 50 kg)	
Travel speed		50 - 1500 mm/min		
Tracking meth	od	Vertical tracking by guide roller / edge tracking by guide roller		
Applicable pos	sture	Horizontal fillet & inferior fillet		
Start interlock	ing welding	•	•	
Automatic stop	p by limit switch	•)	
Arc test		•)	
Arc stabilization time (sec)		0 - 10.0		
Crater current	correspondence	•	•	
Tack		•	•	
Weaving	Weaving speed (mm/min)	-	400 - 1500	
	Weaving width (mm)	-	0.0 - 100.0	
	Stop time on left, middle, right	-	0.0 - 10.0	
Body weight (k	<g)< td=""><td>8.8</td><td>10.8</td></g)<>	8.8	10.8	
External dime	nsions W x D x H (mm)	280 x 280 x 250	310 x 280 x 250	
Input power su	upply	DC 2	24V	
			• · Possible	

• : Possible

Types	WHM NEXT Str	aight/ Tack Set
Description		Stock #
WHM NEXT tack 50kg MG with signal cable		90224
Transformer PR 100-240V-S	EC 24V 50W	222.002.256

Types	WHM NEXT Wea	aving Set
Description		Stock #
WHM NEXT tack 50kg MG with signal cable		90224
WHM NEXT weaving mounting kit		20505397
Weaving unit WU-3R (without	t holder) for WHM NEXT	20508486
Transformer PR 100-240V-S	EC 24V 50W	222.002.256

Scope of delivery

Wel-Handy Multi NEXT	
Machine body	
Power & signal cable	
Allen keys (2 pcs)	
Operation manual	



EMEA Sales and Service Offices

FRANCE

KOIKE France S.A.R.L. ZAC de la Vallee de L'aunelle RN Cellules C1 à C4 59144 Wargnies-Le-Grand T: +33 327304343

GERMANY

KOIKE EUROPE B.V. Germany Branch Office Im Löchel 2 35423 Lich-Eberstadt T: +49 6004916930

ITALY

KOIKE ITALIA Srl Via Papa Giovanni XXIII, n 45 20053 – Rodano (Milano) T: +39 0295328717

UAE

KOIKE MIDDLE EAST FZE SAIF Zone Sharjah - UAE P.O. Box 122978 T: +971 561177615

THE NETHERLANDS

KOIKE EUROPE B.V. Grote Tocht 19 1507 CG Zaandam

T: +31 (0)75 612 72 27 F: +31 (0)75 612 34 61

info@koike-europe.com www.koike-europe.com